# Fox Bounty in Indiana During the Years 1961 through 1968

RALPH D. KIRKPATRICK, Ball State University

#### Abstract

Fox bounty records for 1961 through 1968 were obtained from each county auditor in Indiana. The number of Indiana counties paying fox bounties declined from 63 in 1961 to 51 in 1968. Numbers of fox bountied ranged from 20,066 in 1963 to 23,863 in 1966. Fox bounty records may reflect gross fox population fluctuations. Estimates of relative abundance of foxes in Indiana, derived from the annual Sportsman's Questionnaire and the annual Furbuyer's Report are compared to data from fox bounty records. During this 8-year period, the number of foxes bountied peaked at 1.036 foxes per square mile in 1966. The number of fox pelts purchased by Indiana fur buyers also peaked in 1966 at 0.258 pelts per square mile. Numbers of fox pelts purchased annually indicated a greater correlation with total numbers bountied than with economic value of pelts. A lesser degree of correlation was obtained between numbers of foxes bountied and numbers of hunter-killed foxes as determined by the annual Sportsman's Questionnaire.

Laporte County paid fox bounties from 1875 through 1877. Fox bounties were not paid in Indiana again until 1911. One or more counties have expended funds for fox bounties each year since that date (2).

Early Indiana fox bounty records through 1948 are given and discussed by Haller (2). Fox bounty records for the years 1949 through 1960 are listed and discussed by Brooks (1). No Indiana state agency compiles fox bounty records by county or by year. Both Haller and Brooks comment on the difficulty of compiling an accurate and complete fox bounty record. County records, including fex bounty information, tend to be stored in courthouse attics or basements where they are occasionally damaged or lost.

Fox bounty records for each Indiana county for the years of 1961 through 1968 were secured in the present study. Numbers of foxes bountied were compared with numbers of fox pelts purchased by Indiana furbuyers and with numbers of foxes supposedly killed by Indiana hunters.

### Methods

Fox bounty records for the years 1961 through 1968 were secured by a personal contact with every County Auditor's Office in northeastern Indiana. A questionnaire was mailed to all other County Auditors. County Auditors that did not return to questionnaire were contacted in person or by telephone.

Records of the number of fox pelts purchased by Indiana furbuyers and average fur prices were secured from the Annual Furbuyers Reports filed with the Indiana Department of Natural Resources (William E. Ginn, personal communication).

Estimates of annual hunter kill of fox were obtained from the Annual Sportsman's Questionnaire compiled by the Indiana Department of Natural Resources (William E. Ginn, personal communication).

## **Results and Conclusions**

The number of counties paying fox bounty has declined from 63 in 1961 to 51 in 1968, with the majority of bounty-paying counties being located in northern Indiana (Table 1, Fig. 1). States north and east of Indiana have also experienced a decline in the number of counties paying

Table 1. Number of foxes bountied in Indiana 1961 through 1968.

| County              | 1961              | 1962              | 1963       | 1964              | 1965      | 1966              | 1967              | 1968              | Tota           |
|---------------------|-------------------|-------------------|------------|-------------------|-----------|-------------------|-------------------|-------------------|----------------|
| Adams               | 270               | 176               | 195        | 218               | 206       | 242               | 203               | 252               | 1,762          |
| Allen               | 408               | 303               | 241        | 444               | 297       | 381               | 525               | 390               | 2,989          |
| Benton              | 407               | 318               | 281        | 310               | 233       | 306               | 240               | 346               | 2,441          |
| Blackford           | 224               | 168               | 174        | 207               | 205       | 223               | 184               | 141               | 1,526          |
| Boone               | 534               | 496               | 546        | 299               | 347       | 425               | 00                | 00                | 2,647          |
| Carroll             | 453               | 467               | 432        | 428               | 377       | 519               | 442               | 236               | 3,354          |
| Cass                | 308               | 381               | 500        | 400               | 498       | 500               | 500               | 500               | 3,587          |
| Clinton             | 628               | 421               | 387        | 368               | 321       | 627               | 407               | 332               | 3,491          |
| Decatur             | 75                | 89                | 88         | 94                | 105       | 00                | 00                | 00                | 451            |
| DeKalb              | 454               | 308               | 310        | 320               | 324       | 366               | 352               | 307               | 2,741          |
| Delaware            | 450               | 405               | 330        | 271               | 308       | 435               | 306               | 309               | 2,814          |
| Dubois              | 769               | 767               | 00         | 00                | 00        | 00                | 00                | 00                | 1,536          |
| Elkhart             | 181               | 223               | 203        | 283               | 387       | 422               | 383               | 366               | 2,448          |
| Fayette             | 133               | 489               | 250        | 189               | 192       | 240               | 207               | 234               | 1,934          |
| Fountain            | 342               | 318               | 227        | 213               | 183       | 325               | 390               | 312               | 2,310          |
| Fulton              | 491               | 380               | 372        | 416               | 500       | 828               | 468               | 442               | 3,897          |
| Grant               | 350               | 370               | 376        | 319               | 351       | 435               | 271               | 267               | 2,739          |
| Hamilton            | 400               | 397               | 324        | 309               | 301       | 311               | 284               | 262               | 2,588          |
| Hancock             | 405               | 342               | 321        | 236               | 211       | 361               | 303               | 299               | 2,478          |
| Hendricks           | 701               | 500               | 472        | 391               | 429       | 579               | 500               | 493               | 4,065          |
| Henry               | 487               | 357               | 300        | 196               | 274       | 404               | 462               | 425               | 2,905          |
| Howard              | 500               | 480               | 460        | 430               | 390       | 380               | 400               | 223               | 3,26           |
| Huntington          | 344               | 357               | 283        | 297               | 273       | 387               | 270               | 279               | 2,490          |
| Jasper              | 762               | 658               | 655        | 599               | 519       | 672               | 774               | 543               | 5,182          |
| Jay                 | 231               | 395               | 312        | 335               | 221       | 280               | 243               | 200               | 2,217          |
| Jefferson           | 320               | 300               | 301        | 345               | 00        | 00                | 00                | 00                | 1,266          |
| Jennings            | 167               | 100               | 316        | $\frac{343}{263}$ | 00        | 00                | 00                | 00                | 846            |
| Johnson             | 00                | 00                | 00         | 00                | 226       | 252               | 283               | 368               | 1.129          |
| Knox                | 00                | 00                | 00         | 170               | 200       | 220               | 00                | 00                | 590            |
|                     |                   |                   | 508        | 677               | 687       | 833               | 594               |                   | 4,908          |
| Kosciusko           | 494               | 550               | 289        | 266               | 264       | 833<br>389        |                   | $\frac{565}{331}$ |                |
| LaGrange            | $\frac{248}{479}$ | 280               |            | 465               | 313       | 389<br>315        | $\frac{413}{292}$ | 330               | 2,480<br>3,137 |
| Lake<br>LaPorte     |                   | 543               | 400<br>665 | 465<br>696        | 667       | 783               | 929               | $\frac{330}{732}$ |                |
| La Porte<br>Madison | 566<br>403        | 624               | 565<br>293 | 323               | 320       | 783<br>389        | 414               | 307               | 5,662<br>2,882 |
|                     |                   | $\frac{433}{237}$ |            | 323<br>228        | 320<br>97 |                   | 171               | 00                | 1,247          |
| Marion              | 248               |                   | 143        |                   |           | $\frac{123}{689}$ | 548               | 517               | 3,950          |
| Marshalll           | 478               | 357               | 338        | 552               | 471       |                   |                   |                   |                |
| Miami               | 371               | 321               | 362        | 347               | 363       | 428               | 380               | 347               | 2,919          |
| Monroe              | 401               | 280               | 314        | 395               | 325       | 500               | 590               | 520               | 3,325          |
| Montgomery          | 441               | 504               | 455        | 350               | 440       | 00                | 00                | 00                | 2,190          |
| Morgan              | 425               | 350               | 242        | 285               | 266       | 333               | 330               | 571               | 2,802          |
| Newton              | 682               | 374               | 438        | 468               | 353       | 524               | 371               | 421               | 3,631          |
| Noble               | 490               | 301               | 486        | 533               | 672       | 686               | 471               | 376               | 4,015          |
| Ohio                | 31                | 37                | 45         | 65                | 00        | 00                | 00                | 00                | 178            |
| Owen                | 00                | 00                | 402        | 399               | 269       | 00                | 00                | 00                | 1,070          |
| Parke               | 333               | 318               | 278        | 196               | 213       | 342               | 331               | 332               | 2,348          |
| Porter              | 00                | 00                | 00         | 495               | 500       | 500               | 400               | 446               | 2,341          |
| Posey               | 340               | 340               | 00         | 00                | 00        | 00                | 00                | 00                | 680            |
| Pulaski             | 600               | 560               | 496        | 664               | 551       | 691               | 612               | 515               | 4,689          |

Ecology 189

Table 1. Number of foxes bountied in Indiana 1961 through 1968—Continued.

| County              | 1961   | 1962   | 1963   | 1964   | 1965   | 1966   | 1967   | 1968   | Tota    |
|---------------------|--------|--------|--------|--------|--------|--------|--------|--------|---------|
| Putnam              | 425    | 380    | 380    | 325    | 396    | 466    | 466    | 466    | 3,304   |
| Randolph            | 00     | 00     | 00     | 00     | 0.0    | 00     | 537    | 442    | 979     |
| Ripley              | 460    | 357    | 329    | 277    | 00     | 00     | 00     | 00     | 1,423   |
| Rush                | 391    | 331    | 295    | 273    | 298    | 442    | 333    | 00     | 2,363   |
| St. Joseph          | 200    | 228    | 232    | 392    | 300    | 366    | 352    | 405    | 2,475   |
| Scott               | 167    | 174    | 157    | 85     | 83     | 17     | 17     | 00     | 700     |
| Shelby              | 442    | 387    | 328    | 293    | 268    | 366    | 442    | 499    | 3,025   |
| Starke              | 255    | 230    | 215    | 228    | 298    | 348    | 246    | 228    | 2,048   |
| Steuben             | 365    | 222    | 290    | 374    | 499    | 500    | 500    | 655    | 3,405   |
| Sullivan            | 00     | 00     | 00     | 00     | 250    | 300    | 250    | 00     | 800     |
| Switzerland         | 85     | 77     | 116    | 00     | 111    | 00     | 00     | 00     | 389     |
| Tippecanoe          | 470    | 301    | 263    | 367    | 321    | 398    | 403    | 332    | 2,855   |
| Tipton              | 369    | 300    | 274    | 328    | 300    | 278    | 268    | 210    | 2,327   |
| Union               | 229    | 250    | 249    | 223    | 218    | 245    | 273    | 00     | 1,687   |
| Vermillion          | 190    | 174    | 163    | 195    | 178    | 206    | 267    | 266    | 1,639   |
| Vigo                | 284    | 333    | 358    | 335    | 313    | 384    | 332    | 00     | 2,339   |
| Wabash              | 253    | 377    | 292    | 391    | 362    | 400    | 400    | 325    | 2,800   |
| Warren              | 400    | 299    | 276    | 176    | 169    | 194    | 211    | 194    | 1,919   |
| Wells               | 269    | 336    | 236    | 302    | 342    | 405    | 324    | 306    | 2,520   |
| White               | 576    | 472    | 477    | 423    | 503    | 428    | 467    | 405    | 3,751   |
| Whitley             | 189    | 366    | 326    | 420    | 385    | 475    | 359    | 273    | 2,793   |
| Total               | 23,843 | 22,168 | 20,066 | 20,751 | 20,243 | 23,863 | 21,690 | 18,842 | 171,676 |
| Counties            |        |        |        |        |        |        |        |        |         |
| Paying<br>Bounty    | 63     | 63     | 62     | 63     | 60     | 56     | 54     | 51     | 69      |
| Mean No.            |        |        |        |        |        |        |        |        |         |
| Bountied/<br>County | 378.5  | 348.7  | 323.6  | 335.9  | 337.4  | 426.1  | 401.7  | 369.5  | 2,488.1 |

fox bounty. The number of Ohio counties paying fox bounty declined from 66 in 1961 to 52 in 1968 (5) and Michigan stopped paying fox bounty entirely in 1965 (3).

The custom of fox chasing persists in southern Indiana but has practically died out in northern Indiana where it was practiced in Grant County as recently as 1931 (4). Fox chasers have discouraged the expenditure of funds to pay fox bounty in southern Indiana counties. A reason for the discontinuance of bounty payments in the few southern counties that appropriated bounty funds is the import of dead foxes from nearby counties,

The mean number of foxes bountied per Indiana county peaked in 1966 when an average of 426.1 foxes (or 1.036 foxes per square mile) were bountied per county (Fig. 2).

Brooks (1) reported peak Indiana fox bounty payments in 1926, 1934, 1946, 1954, and 1960. It appears that, if bountied foxes actually are an index to total fox numbers, the Indiana fox population fluctuates with high populations occurring each 6 to 8 years.

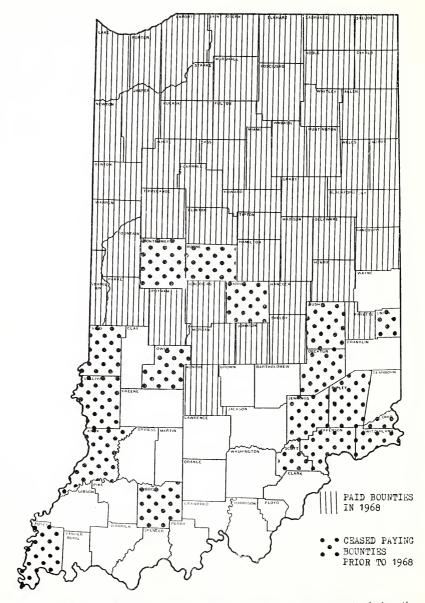


FIGURE 1. Map of Indiana showing counties reporting bounty payments during the years 1961 through 1968.

Fox pelts sold may reflect fur price to a greater extent than it reflects fox numbers, but Figure 3 indicates that this is not true during the last 8 years in Indiana.

Ecology 191

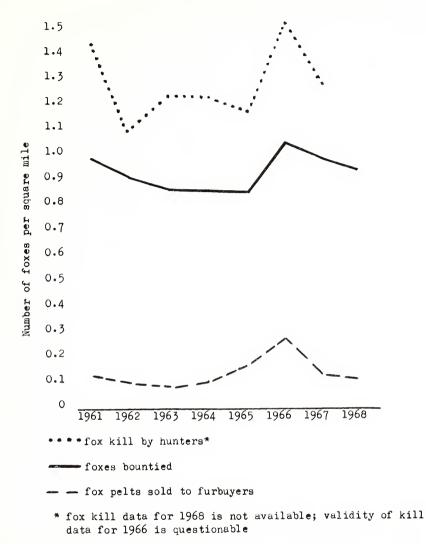


Figure 2. Comparison of three measures of fox population levels in Indiana for the years 1961 through 1968.

Bounty amount paid per fox during the years of this study has been \$3.00 per animal. Brooks (1) points out that the amount paid per fox does not directly affect numbers of foxes bountied per year. Fluctuations in numbers of foxes bountied during the years of 1961 through 1968 parallel fox kill data supplied by the Indiana Sportsman's Questionnaire (Fig. 2). These data may be an index of gross populations fluctuations.

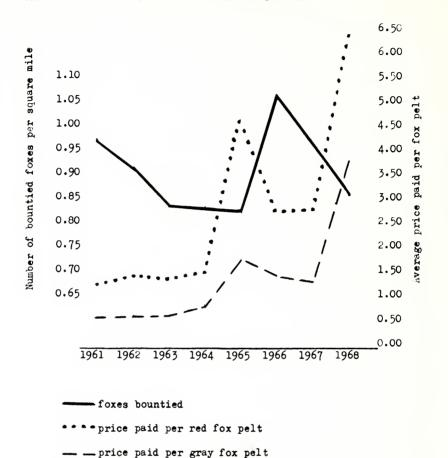


FIGURE 3. Comparison of average prices paid for fox pelts by Indiana fur buyers with numbers of foxes bountied per square mile for the years 1961 through 1968.

## Literature Cited

- BROOKS, D. M. 1962. A study of the fox population. Ind. Dept. of Cons., Wildl. Res. Rep. 23(2):68-118.
- HALLER, F. D. 1950. The bounty system in Indiana. Ind. Dept. of Cons., Wildl. Res. Rep. 11(2):93-125.
- 3. LAUN, C., ed. 1968. 68 bounty survey (United States). Bounty News, 2(1):n.p.
- 4. LEOPOLD, A. 1931. Report on a game survey of the North Central States. Sporting Arms and Ammunition Manufacturers' Institute, Madison, Wisconsin. 299 p.
- Russell, K. R. 1968. Fox bounty payments in Ohio, 1944-1967. Wildlife In-Service Note No. 97, Ohio Dept. of Natural Resources, Division of Wildlife. 10 p.